CBGA PROJECTS 2020 IN NSW CATHOLIC SCHOOLS

Snapshot of \$251 million investment in NSW Catholic school facilities









CAPITAL PROJECTS SUPPORTED BY CBGA IN 2020







Projects by grant source

STATE	45
C'WEALTH	11

Grant recipients

SYSTEMIC	\$161,574,966
RI/MPJP	\$20,906,945

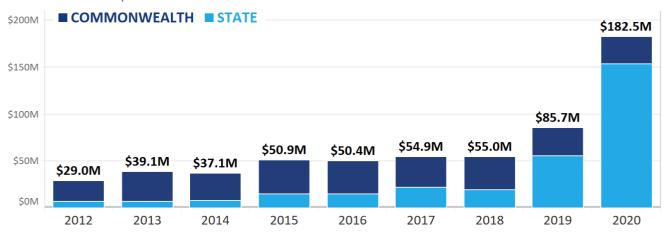
Grant source

STATE \$153,425,247 C'WEALTH \$29,056,664

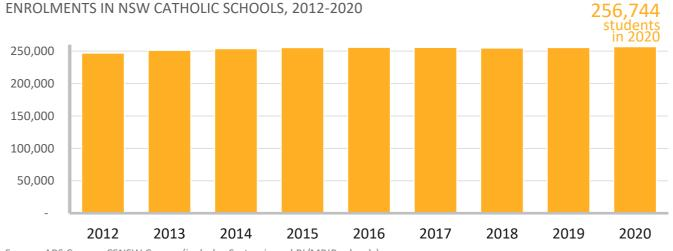
'CBGA' = Catholic Block Grant Authority

Since 2012, government grants have increased six-fold, largely driven by the NSW Government's 2019-22 capital fund for non-government schools.

GRANTS OVER TIME | 2012-20 CBGA PROJECTS



This capital investment is enabling enrolment growth across the sector. NSW Catholic school enrolments are at their highest level in its 200-year history.



The majority of grants have gone to schools with DMI scores below 100.

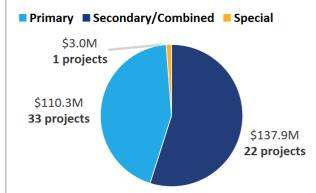
GRANTS BY DMI BAND | 2020 CBGA PROJECTS **■ COMMONWEALTH ■ STATE** NA (incl. \$12.9M 3 projects Special) \$34.5M <95 17 projects \$59.8M 95-99 15 projects \$38.3M 100-104 9 projects \$30.2M 105-109 8 projects

Over half of projects are above \$5 million in estimated cost.



Secondary/Combined schools make up over half of the capital investments.

CAPITAL PROJECTS BY SCHOOL TYPE | 2020 CBGA



NSW CATHOLIC SCHOOLS 2021

\$80M



PRIMARY

110+

\$0M

STUDENTS

130,049

SECONDARY	130,649
SYSTEMIC	222,083
RI/MPJP	38,615

\$6.8M

4 projects

\$20M

\$40M



\$60M

PRIMARY	420
SECONDARY	130
COMBINED	32
SPECIAL*	14
*Includes Special Assistanc	e schools



21.620

TEACHING STAFF	21,020
NON-TEACHING STAFF	
EENAALE	770/

TEACHING STAFE

FEMALE	77%
MALE	23%



38,652 **ENGLISH AS SECOND LANGUAGE STUDENTS**



9,451 **ABORIGINAL & TORRES STRAIT ISLANDER STUDENTS**

oo ·o **48,656** 0 · 0 · **STUDENTS WITH** O · O · DISABILITY

Source: CSNSW Census February 2021

